



# John Hardy

BSc, MB BS, MD, FRCS(Ed), FRCS(Eng), FRCS(Orth)



# Anterior Knee Pain

Assessment, Aetiology and Treatments



Knee Surgeon

Advanced Search
Language Tools

Google Search

I'm Feeling Lucky

Search: 

the web 

pages from the UK



Knee arthroscopy - information, symptoms and treatments | Bupa UK @ Knee arthroscopy is a type of keyhole surgery, used to look inside and treat the knee joint. You will meet the surgeon carrying out your procedure to ...

Common questions - Knee replacement - Resources www.bupa.co.uk/individuals/health-information/.../k/arthroscopy - Cached

Knee Surgery, Anterior Cruciate Ligament - NHS Choices Everything you need to know about knee surgery (to the anterior cruciate ligament) including why and how it is done, the risks and your choices. ... www.nhs.uk/conditions/repairtotendon - Cached

Knee-Surgery.co.uk Home Page - Mr Fergus Paterson . Knee Surgery UK - Fergus Paterson - A Simple Guide for Sufferers from Knee Problems -Focusing on aspects of knee replacement surgery and arthroscopy in ... www.knee-surgery.co.uk/ - Cached - Similar

Knee surgeons and specialists in Harley Street, London Information on private knee surgeons and specialists in Harley Street, London, provided by Private Healthcare UK.

www.harleystreetguide.co.uk/doctors/knee-surgeons/ - Cached - Similar

Knee replacement - Wikipedia, the free encyclopedia Knee replacement surgery can be performed as a partial or a total knee replacement. In general, the surgery consists of replacing the diseased or damaged ... en.wikipedia.org/wiki/Knee replacement - Cached - Similar

Edheads - Virtual Knee Surgery - Total Knee Replacement - TKR This interactive exercise goes through the entire process of total knee replacement surgery: patient preparation, incision, reshaping the bone, ... www.edheads.org/activities/knee/ - Cached - Similar

Using Crutches, Walkers, and Climb Stairs After Knee Surgery 21 Feb 2011 ... Knee surgery: find surgeons and hospital facilities The following are some ways to incorporate movement after you have had knee replacement ... www.zimmer.co.uk/z/ctl/on/global/action/1/id/ /10399 - Cached - Similar

The Knee Doc - Knee surgery for knee joint and muscle problems ... Knee surgery - Our knee surgeons specialise in the treatment of knee joint and muscle problems, including sports injuries to the knee and arthritis of knee ...

Edheads - Virtual Knee Surgery - Total Knee Replacement - TKR This interactive exercise goes through the entire process of total knee replacement surgery: Knee Surgery Info Expert Information on What it is,

How it works & How to Keep Active arthritisresearchuk.org

Bad Knee Problems & Pain? Chronic Knee Problems Can Mean

Replacement Surgery. Learn More

bonesmart.org/knee replacement info

Orthopaedic surgeons Health professionals: Orthopaedic Genetic & Research INFO: MHE/MO/HME www.mheresearchfoundation.org

Knee Surgeons **Get Knee Surgeons** Find Knee Surgeons ask.com

Knee Surgeons Info Get Info On Knee Surgeons Access 6 Search Engines At Once. www.info.co.uk/KneeSurgeons

Knee Surgeon Award Winning Private Healthcare. 37 Spire hospitals across the UK www.spirehealthcare.com

Also try knee surgeon game knee doctor orthopedic knee surgeon nyc orthopedic surgeon

See your ad here »

http://www.johnhardy.co.uk/









**Books** 

▼ More

Bristol, UK

The web

Any time

Past 24 hours

Past week

Past month

Past year

Custom range...

More search tools

Latest

Change location

Pages from the UK













#### Mr Hardy is a Consultant Specialist in Orthopaedic and Trauma Surgery.

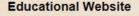
Mr Hardy has 27 years of experience as a doctor, surgeon and in particular knee surgery and hand surgery. He trained in London and Leicester and now consults at the BUPA Cromwell Hospital, London, the Chelsea Outpatient Centre in the Kings Road, London and at the Sport and Orthopaedic Clinic in Bristol.

Mr Hardy believes that patients often need more time than they think for an assessment. In 2010 he increased all of his outpatient appointment slots to 30 minutes. If you think you need additional time please would you ask for the last appointment of the day especially If you are coming for a second opinion.

When making an appointment telephone Sally: 0044 (0)117 3171793.

Please bring with you the following:

Medications Investigations



Mr Hardy has a growing practice in providing a second opinion for patients with persistent knee pain before and after failed knee operations. As a knee doctor Mr Hardy understands the unique mechanical properties of the knee. Many musculoskeletal (especially knee) conditions when ignored or neglected get worse with time.

#### Advice Sheets

Last year Mr Hardy undertook 4331 patient consultations and performed 275 operative procedures. Mr Hardy provided more patient information Advice Sheets last year for his patients which are now available in these web pages. Some of his patients have put their video on YouTube...

#### Education

Anterior Knee Pain is becoming much easier to treat with the advances in understanding and the better equipment available. Read about the experience of just one of Mr Hardy's patients who works for the French Insurance Company AXA. He now has a painfree kneecap.



John was invited to appear on Dr Phil Hammond's Saturday Surgery "The only place where you can book a regular appointment with a GP on a Saturday!" 26th Feb

Совет о коленной боли.

الم الركبة



#### **Knee Braces**

Advanced Search Language Tools

Google Search

I'm Feeling Lucky

Search: 

the web 

pages from the UK



knee braces



Search

Ads

About 1,420,000 results (0.15 seconds)

Advanced search

#### Everything

- Images
- Videos
- Shopping
- ▼ More

#### Bristol, UK

Change location

#### The web

Pages from the UK

▼ More search tools

#### Knee Braces

Knee Supports & Braces From £8.99. Free & Next Day Delivery Available. www.PhysioRoom.com/Knee

Donjoy Armor Knee Brace £457.99
Donjoy Armor with Fourcepoint Knee Brace £399.99
McDavid PSII Hinged Knee Brace £64.99

#### Knee Braces

Knee Braces At Low Prices Online! Free & Next Day Delivery Available www.vivomed.co.uk/Knee\_Braces

#### Knee Supports Products @

Great Range Of Knee Supports & Braces - Quick Delivery Buy Now 

Show products from Physiotherapy Store for knee braces

Physiotherapystore.com/Knee

#### Knee Support & Knee Brace | Supports, Braces and Straps for Knees ... @ Q

Knee Braces and Knee Supports from PhysioRoom.com - skiing and sports hinged knee braces, knee supports and knee straps from Donjoy, Mueller Hg80, ... www.physioroom.com/catalog/Knee\_Supports\_Braces/2034.html - Cached

Knee Braces - Knee Supports - Ankle Brace - Ankle Supports ... 

Knee Braces - Knee Supports - Ankle Brace - Ankle Supports - Wrist Braces - Brace and Support Advice for Doctors and Patients.

www.orthopaedicsandtrauma.com/ - Cached - Ilar

#### Hold to Heal.



Site Map | Search

Checkout | Store Top

Contact Us



Main Pages

- Home
- Returns
- Introduction



#### The Internet Brace and Support Store for Patients to use with their GMC Registered Doctors

Patients are often confused by the jargon used to describe injury, its prevention and treatment. Part of your valued role as a doctor is to translate this jargon into effective therapy that encourages compliance after injury or arthritis. As a doctor, this site helps you to help patients choose correctly when they are buying a knee brace for knee injury, wrist brace for wrist injury, or ankle brace for ankle injury over the internet. Your help reduces the cost to the patient, the knee brace supplier, and the environment.



#### www.OrthopaedicsAndTrauma.com

OrthopaedicsAndTrauma.com is, first and foremost, an educational website with product placement at its heart. Patients benefit from your informed expert advice on the braces and supports most appropriate for their condition; they also benefit from the cost savings only you can deliver. For example, our range of Procare Wrist Supports and Donjoy Shoulder Slings are a less expensive, higher quality alternative than many found on the high street today.

#### Anterior Knee Pain

- Quick Assessment
  - No crepitus
  - Crepitus no pain
  - Crepitus pain

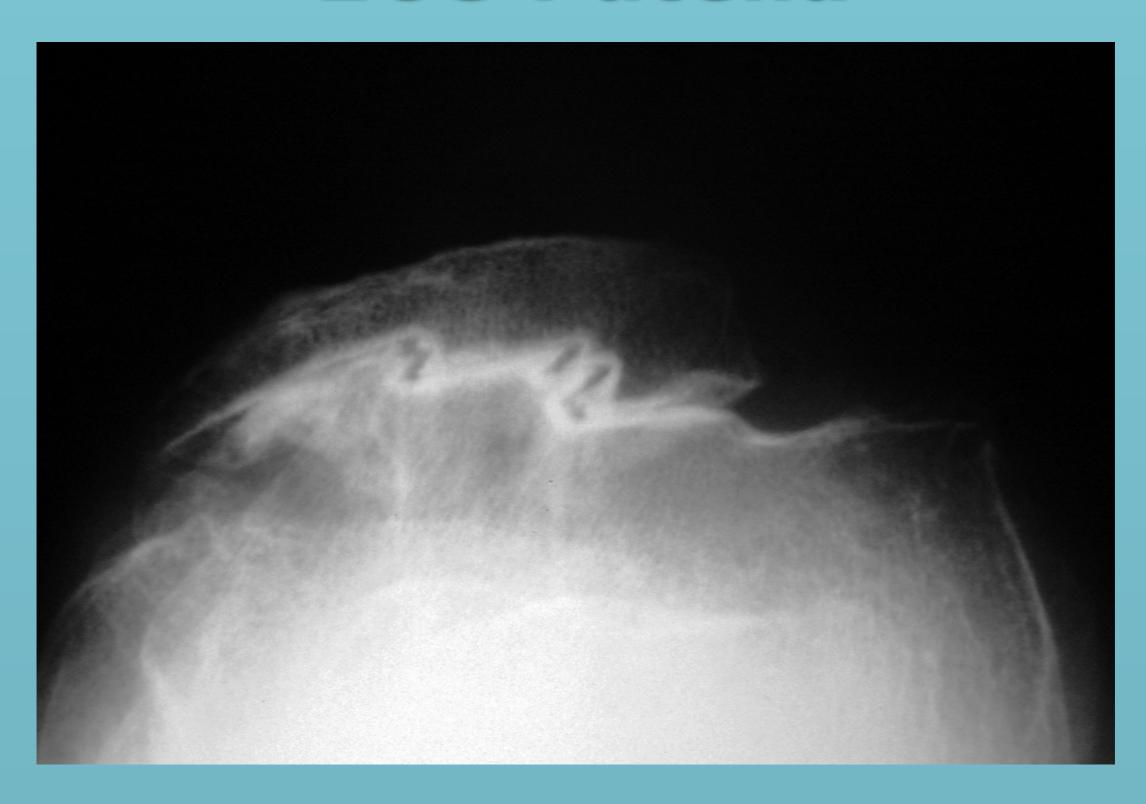


#### Anterior Knee Pain

- Quick Assessment
  - No crepitus
  - Crepitus no pain
  - Crepitus pain



# ECG Patella



# Avon PFJ







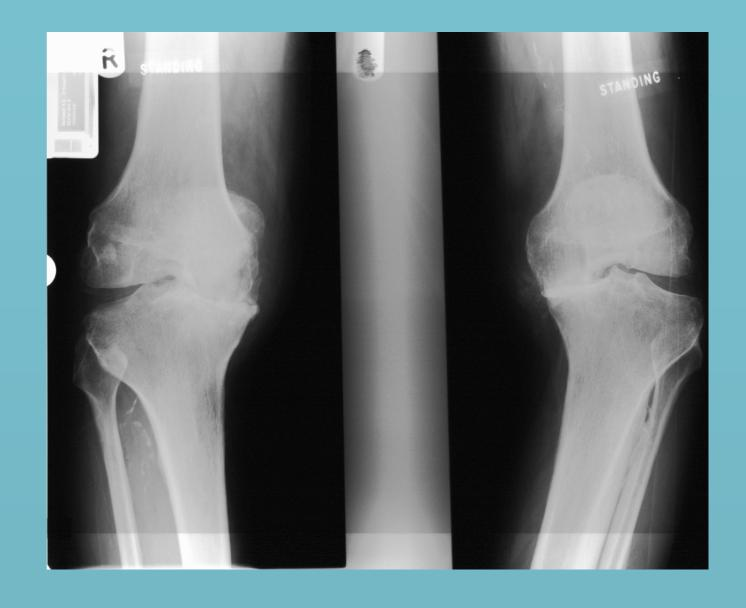


# Natural History of Degenerate Change in the Knee

Aetiology
of
Osteoarthritis of the Knee

# Aims

Relate
 biomechanics
 to the
 aetiology of
 osteoarthritis
 of the knee

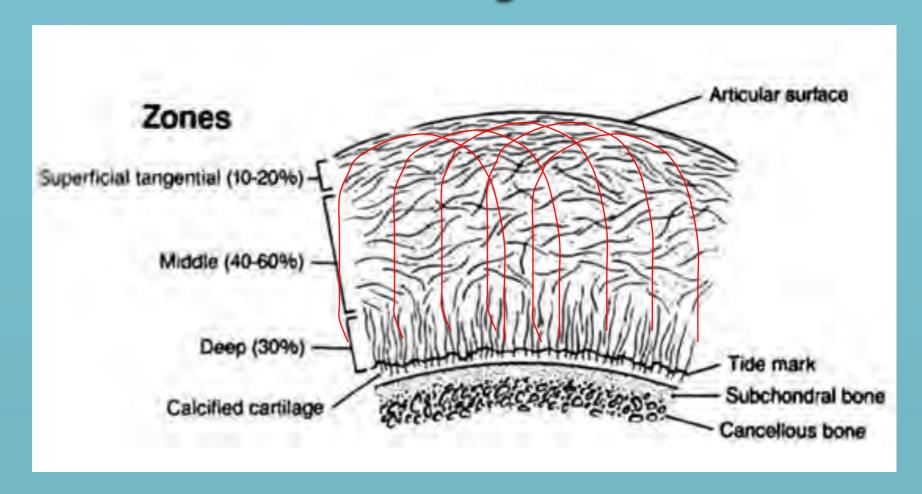


# Objectives

- Knowledge and Understanding:
  - The principles of the aetiology of failure of cartilage
  - Prevention of Osteoarthritis

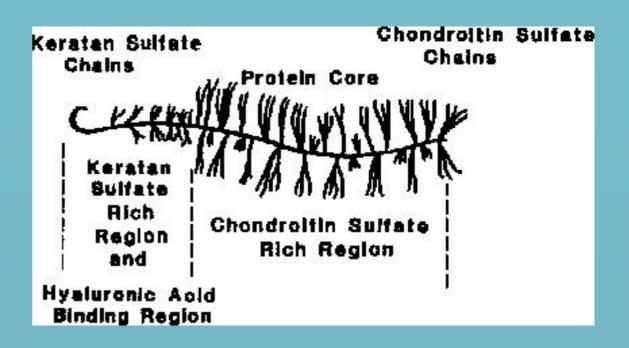
### Histology of Hyaline Cartilage

- There are three zones of hyaline cartilage that cover the articulating surfaces of the knee joint
- The direction of collagen fibres in each zone is determined by the collagen hoops (seen in red) that resist the stresses of walking



### Histology of Hyaline Cartilage

- Glycosamineoglycans are attached to these collagen hoops. They attract the water molecules (hydrophilic). This sponge like quality gives hyaline cartilage its viscoelastic properties to resist impact and wear
- Glycosaminoglycans (GAG's) include:
  - Chondriotin-4-sulphate (decreases with age)
  - Chondriotin-6-sulphate (increases with age)
  - Keratan sulphate (increases with age)



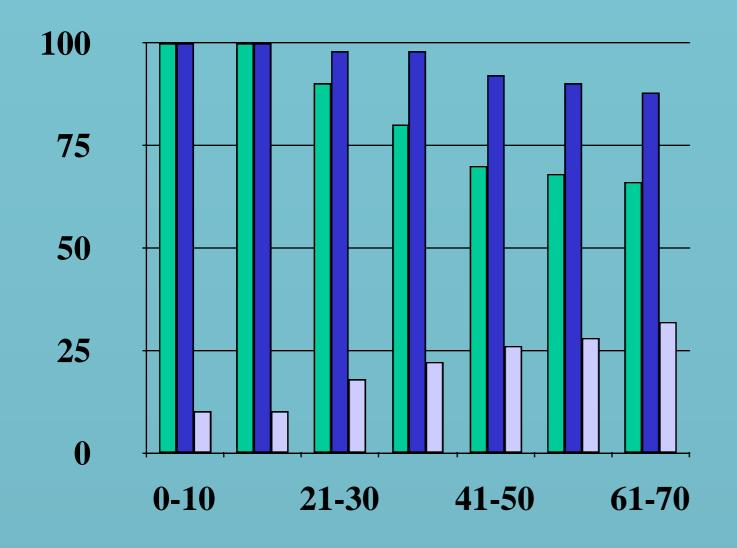
### Hyaline Cartilage

- Normal hyaline cartilage is smooth
- 6 week medial meniscal tear
- Normal hyaline cartilage





# Age Related Changes in Hyaline Cartilage



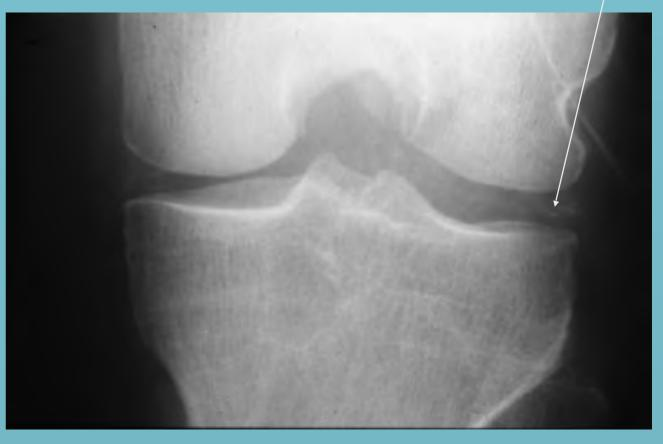
- **Cartilage Elasticity**
- **Chondrocytes**
- **Keratin Sulphate: Chondroitin Sulphate**

# Pathology of Hyaline Cartilage

#### Calcification

- Much of hyaline cartilage of the body ultimately calcifies with aging
- When calcification occurs, chondrocytes die & matrix disintegrates
- The superficial zones do not calcify, except in pathologic states such as gout or pseudogout

Calcium in the meniscii in gout stiffens them and makes them more prone to tears



#### Incidence

- Symptomatic knee osteoarthritis
  - -30% Female 70 yrs
  - -20% Male 70 yrs

### Pathology of the Meniscus

 After aged 20 years a degenerate signal appears in the core of the meniscus

De Smet AA, Norris MA, Yandow DR, Quintana FA, Graf BK, Keene JS. AJR Am J Roentgenol. 1993 Jul; 161(1): 101-7.



#### Pathology of the Meniscus

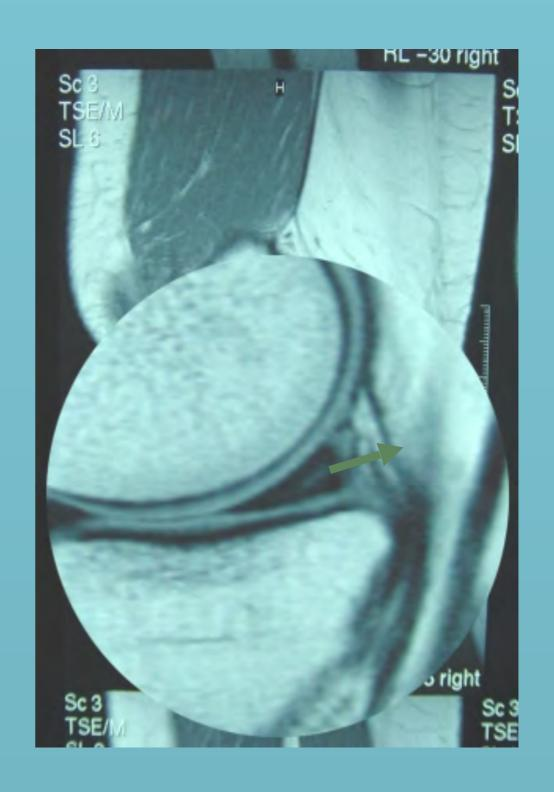
 After aged 20 years a degenerate signal appears in the core of the meniscus

De Smet AA, Norris MA, Yandow DR, Quintana FA, Graf BK, Keene JS. AJR Am J Roentgenol. 1993 Jul; 161(1): 101-7.



# Cyclic Load Chondral Injury

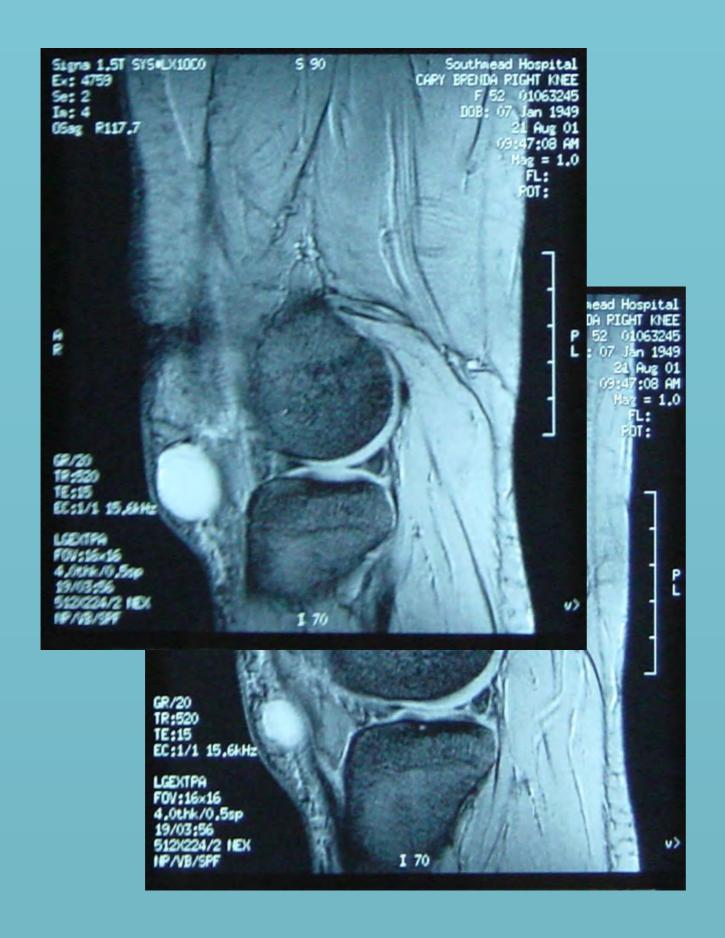
- A stable horizontal tear results in a meniscal cyst
- Degenerate change rare

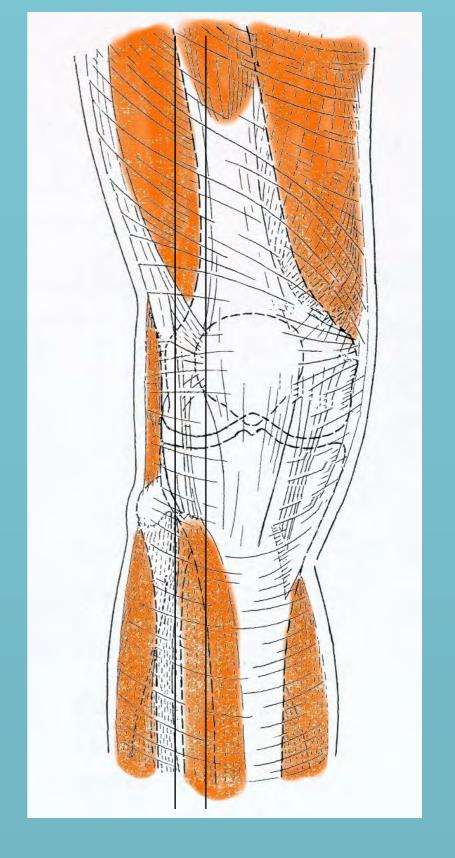


#### Horizontal Meniscal Tear

- A stable horizontal tear results in a meniscal cyst
- Degenerate change rare
- The upper and lower flaps act like a bellows to blow up the cyst



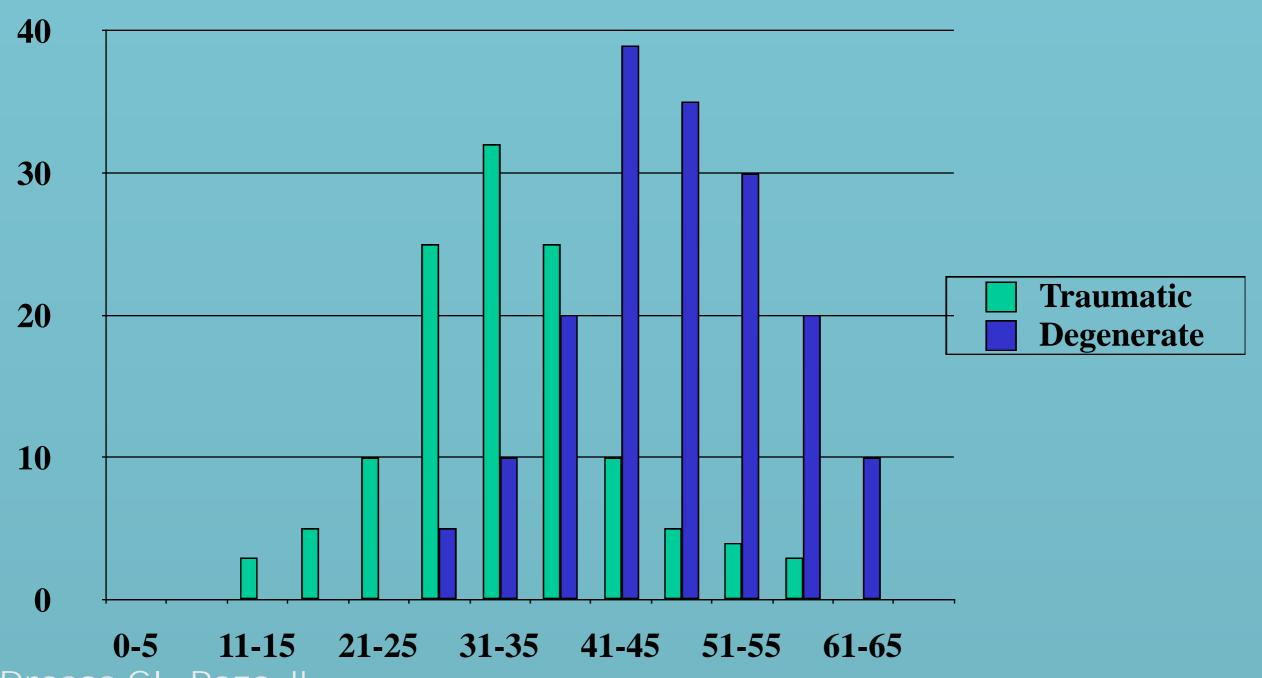




# Age Related Injury

- 2 types of meniscal injury
  - Traumatic
    - Mean 33 years, sports injuries, good history of injury
  - Degenerate
    - Mean 43 years, no identifiable cause, poor history of injury
- Male: Female 4:1
- 66.6% medial 33.3% lateral

#### Percentage Meniscus Tears with Age



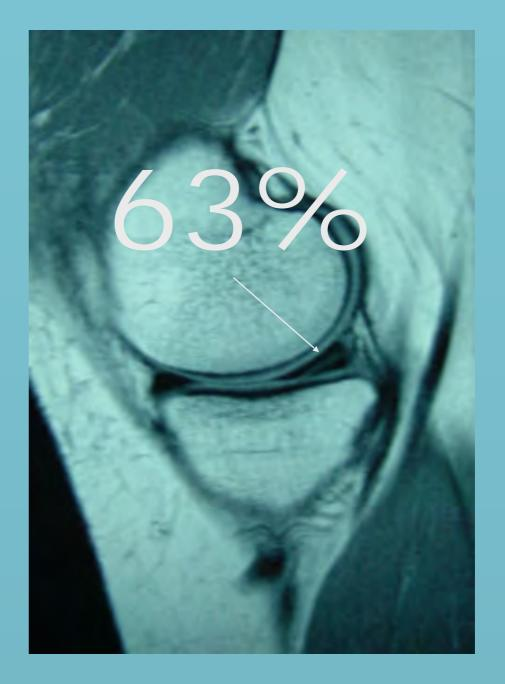
Drosos GI, Pozo JL. Knee. 2004 Apr; 11(2):143-9.

#### Asymptomatic Meniscus Tear?

- 100 patients with symptomatic tears
- 63% asymptomatic tears of meniscus in contralateral knee

#### Asymptomatic Meniscus Tear?





#### Asymptomatic Meniscus Tear?

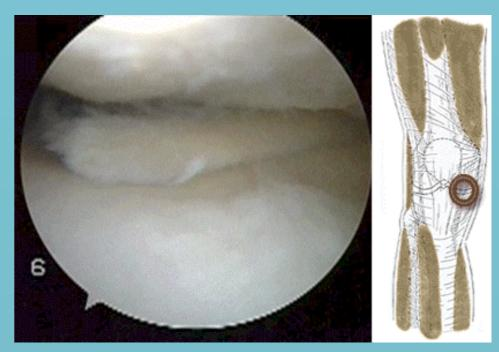
Asymptomatic tears have a stable morphology

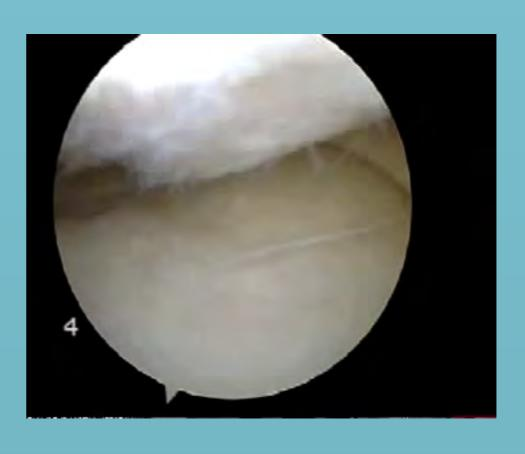
#### Symptomatic Meniscus Tear?

- Symptomatic tears have a characteristic morphology
- Symptomatic tears appear unstable and prolapse into the joint causing pain, locking, giving way and swelling.

#### Symptomatic Meniscus Tear

How does an unstable tear cause osteoarthritis?





### Anatomy

- Femoral condyles are round
- Tibial condyles are flat



#### Mathematics

- Newton's geometry
- Tangent A line that contacts an arc or circle at a single point




# Physics

Pressure =Force/Area









p

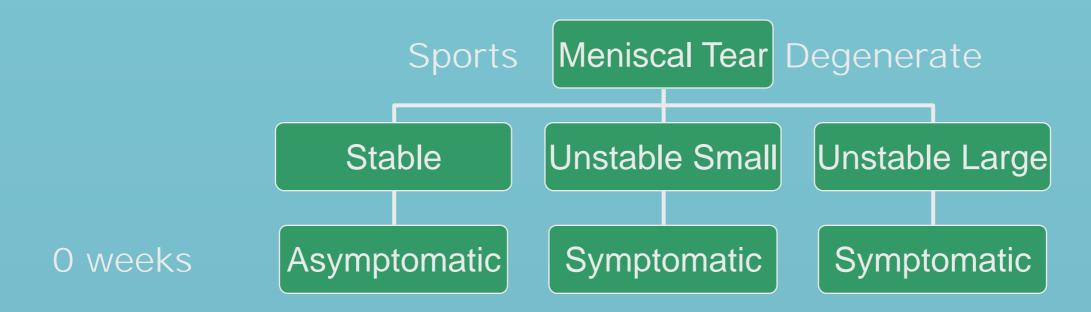
### Biomechanics

 The meniscus is a load sharing device





0 weeks

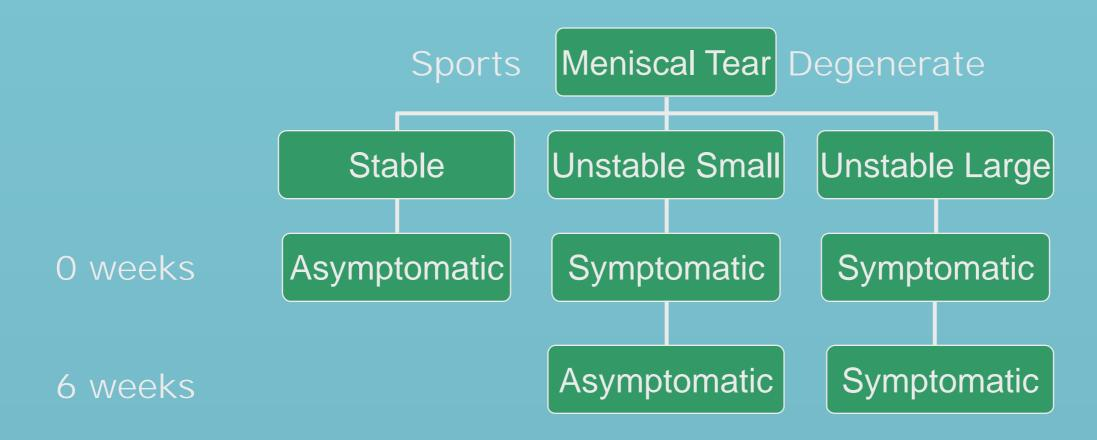


### Unstable Small

Asymptomatic unstable small: ? resolution within 6 weeks



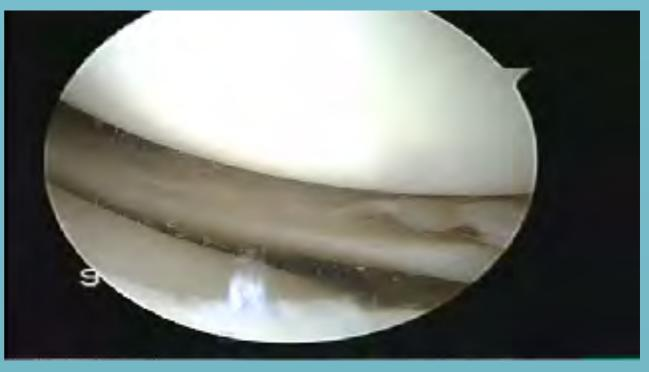




### Large Symptomatic Meniscal Tears

- Treated unstable large symptomatic tears 6-12 weeks
  - No chondral injury
  - Become
     asymptomatic with
     treatment only



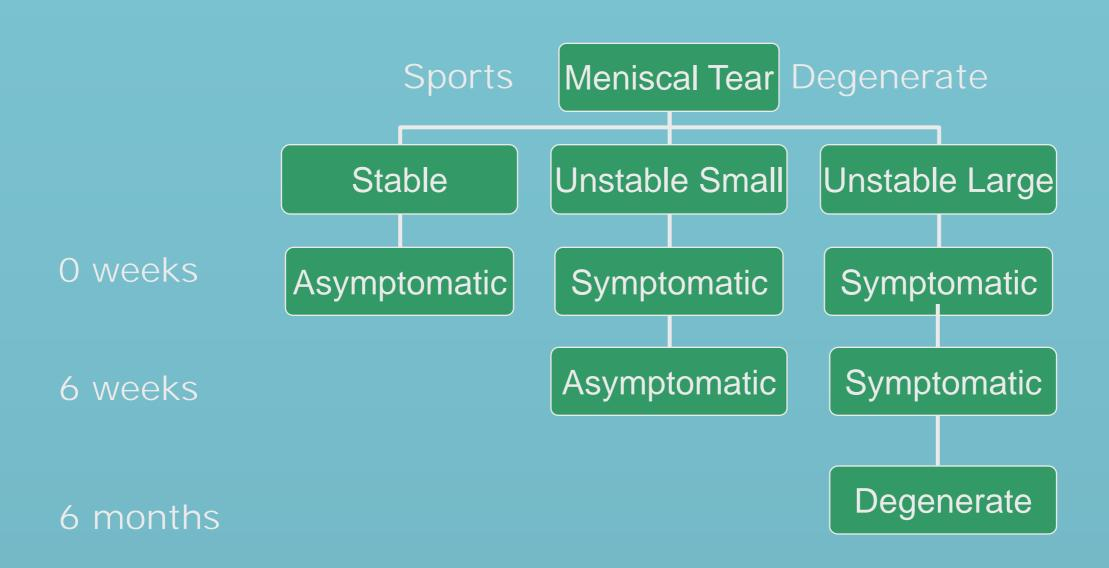


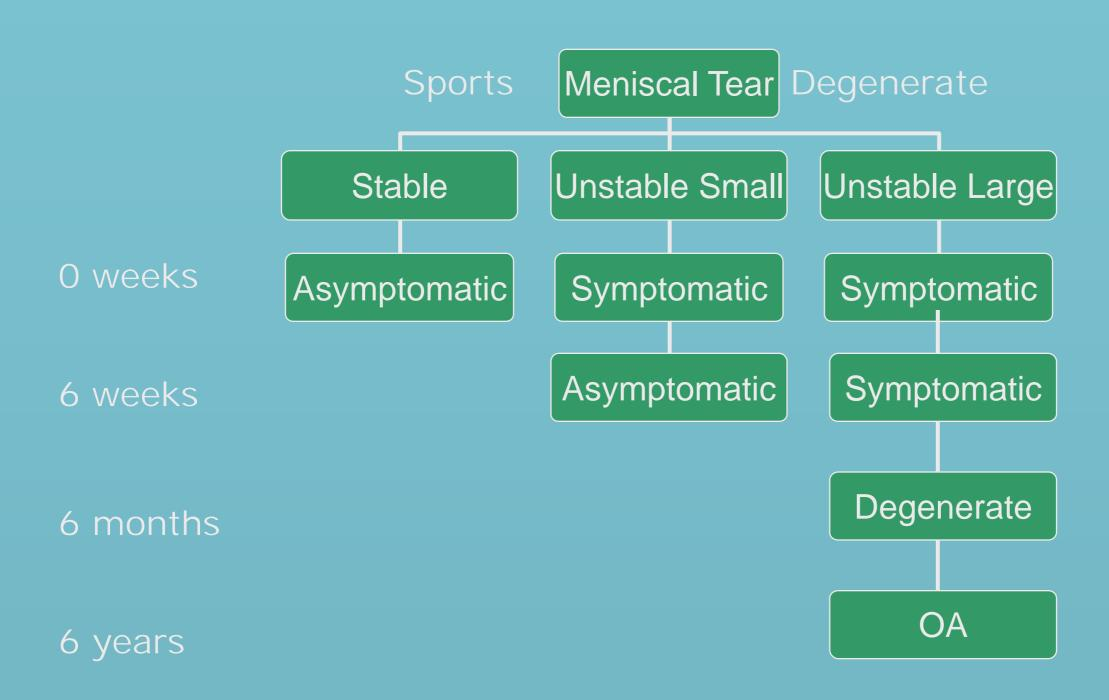
### Large Symptomatic Meniscal Tears

- Treat unstable large symptomatic tears 6-12 weeks
  - No chondral injury
  - Becomeasymptomatic with treatment only
  - Meniscal repair for large peripheral tears









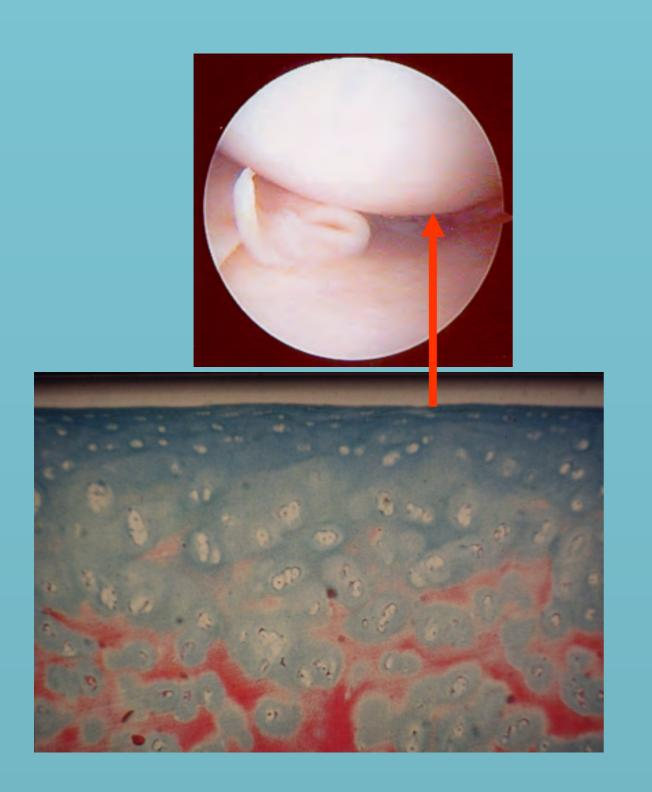
### Large Symptomatic Meniscal Tears

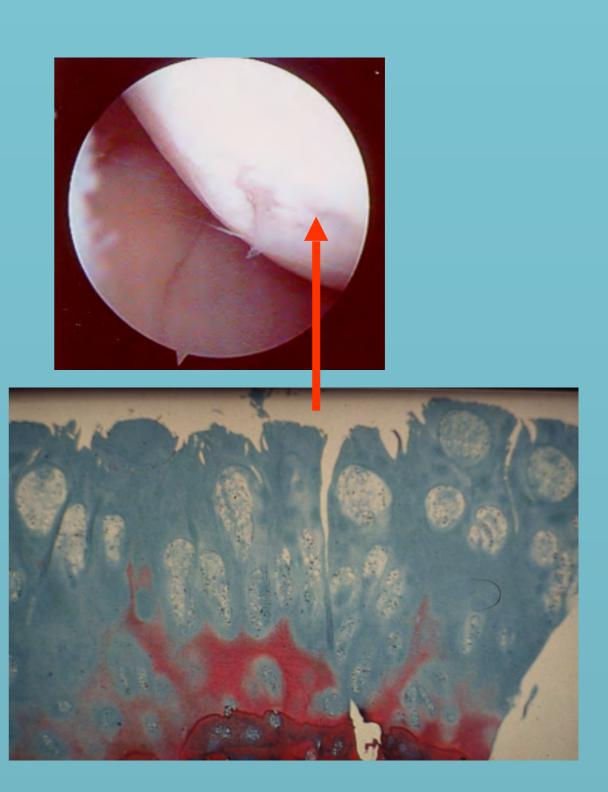
- 6 months of cyclic loading
- Age related changes in the articular cartilage facilitates this process.....



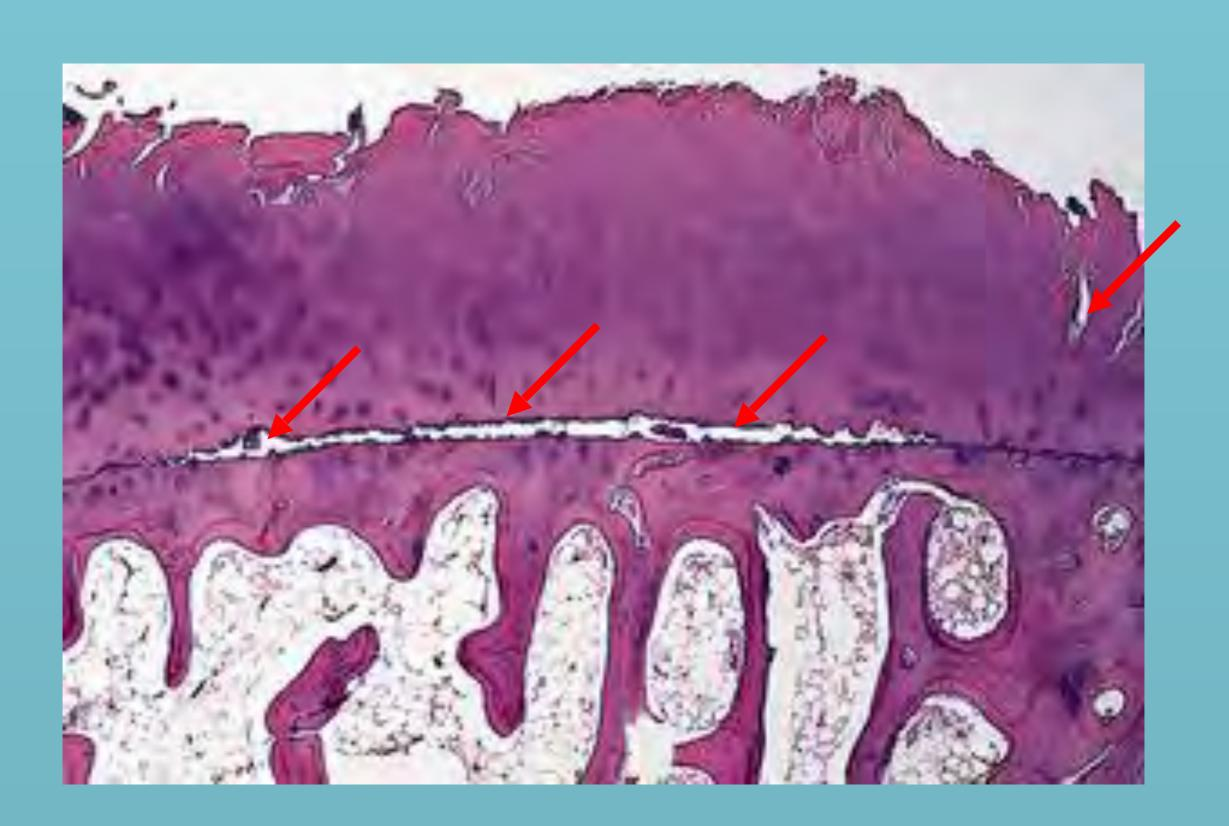


# Osteoarthritis





# Hyaline Cartilage under abnormal loading conditions result in chondral flaps being lifted



### Aetiology of Osteoarthritis

- Meniscectomy
- Previous injury
- Obesity
- Family History
- Heberden's nodes

```
(OR 4.0; 1.0-16.4)
```

```
(OR 3.4; 1.7-6.7)
```

Cooper et al. J. Rheumatol. 1994; 21(2): 307-13

# Aetiology of Osteoarthritis

Arthritis Type

Total (223)

RA

26

OA

197

JCA

\_

Lesley Roper Audit AOC 1998

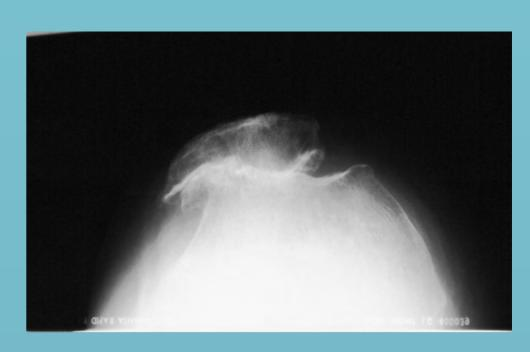


# Patellofemoral joint

- Symptomatic isolated patellofemoral arthritis
  - 8% Female >55yrs
  - 2% Male >55yrs





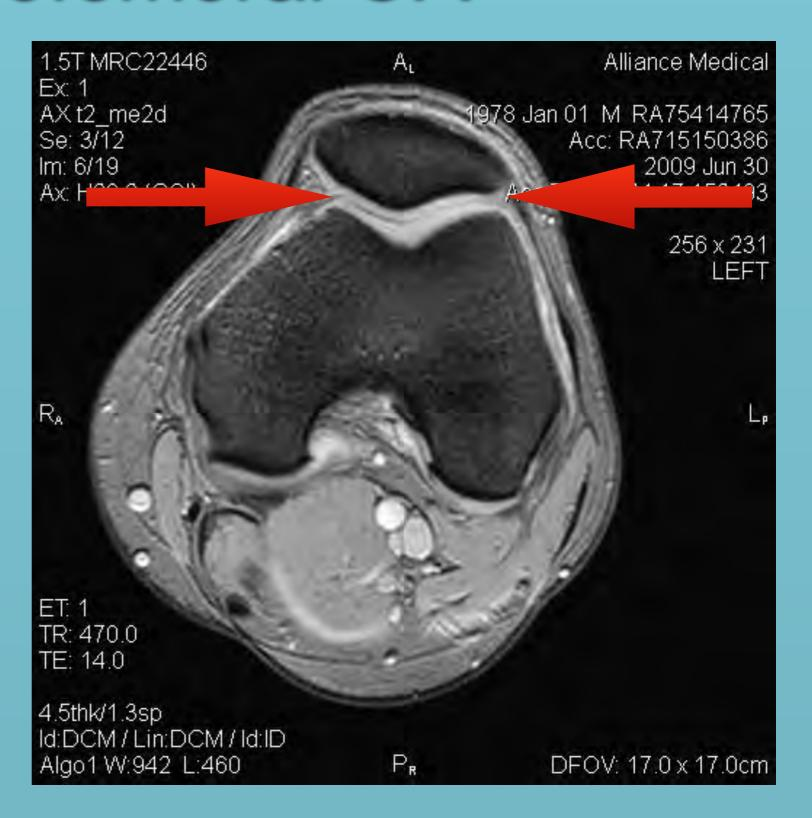


### Age

Age	Range	Total (22	23)

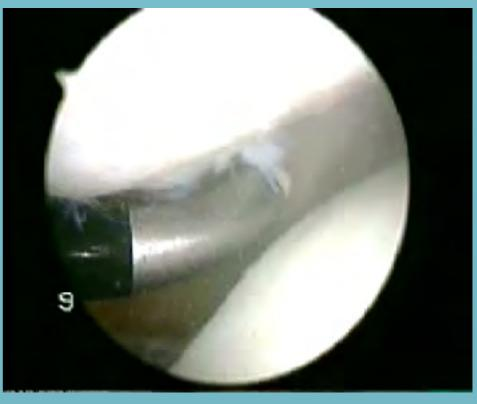
Lesley Roper Audit AOC 1998

 4 plicae are the meniscus of the of the patellofemoral joint



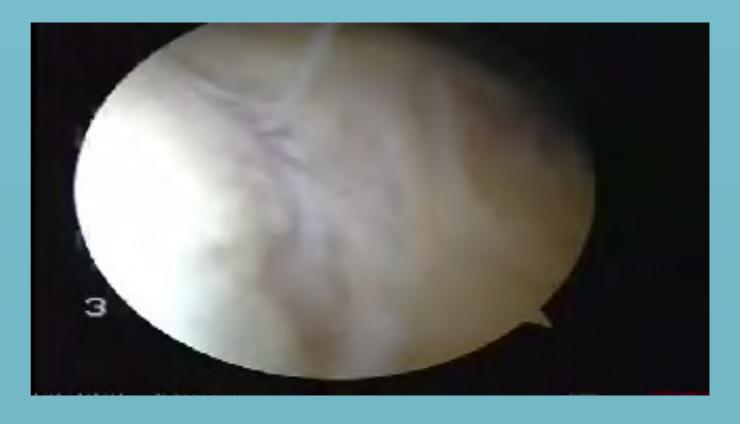
- Treat the chondral lesion only
- Pain persists!





 The sliding distance determines which surface wears





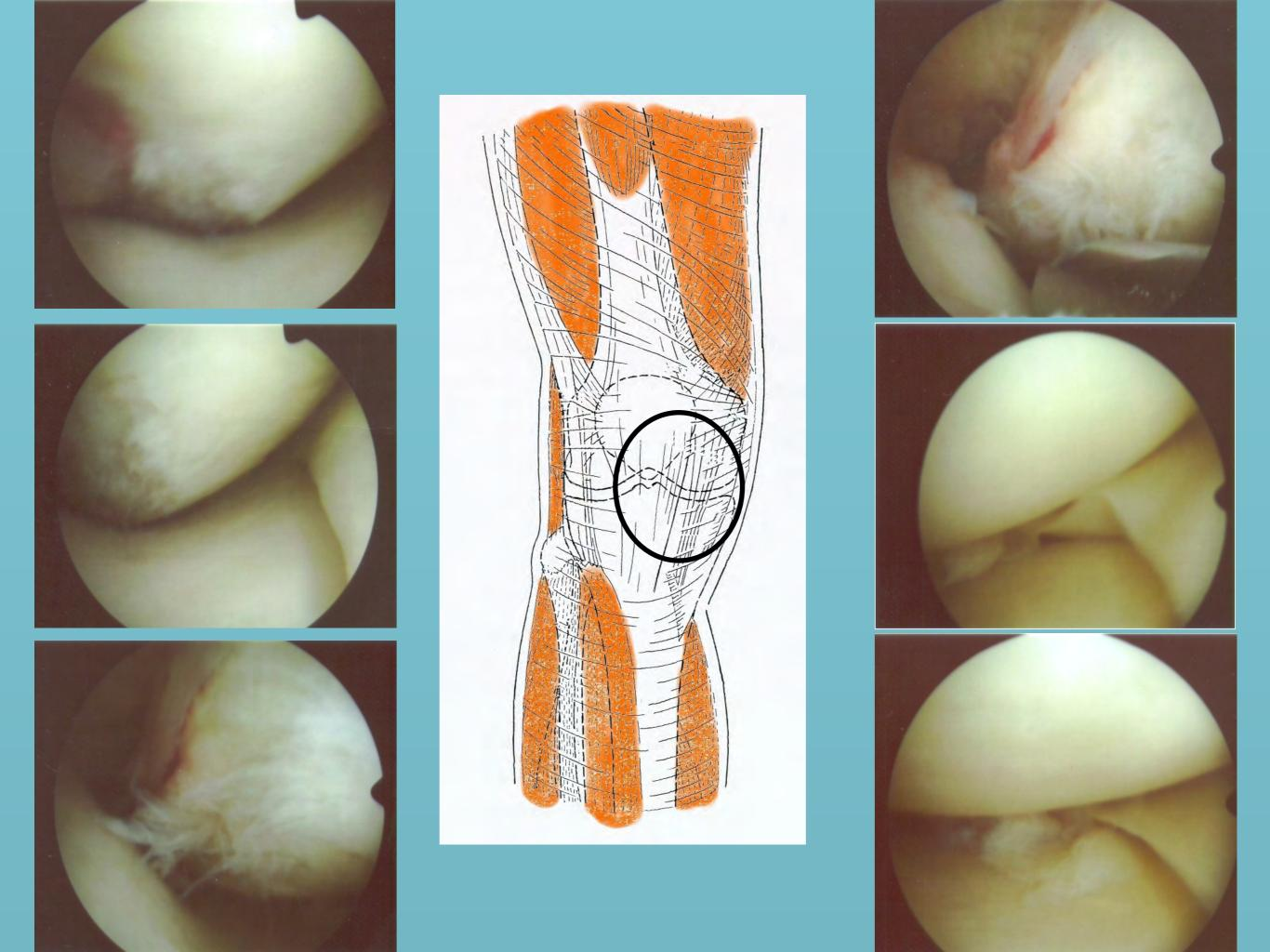
- Treat the chondral lesion <u>and</u>
- Remove the scarred plica





# Summary

- Knowledge and Understanding:
  - The principles of the aetiology of failure of cartilage
  - Prevention of Osteoarthritis
- A scarred plica can cause OA just as a meniscal tear can cause OA



### Anterior Knee Pain


- Quick Assessment
  - No crepitus: Refer Physio for McConnell taping
  - Crepitus no pain: reassure
  - Crepitus pain: Refer



### Anterior Knee Pain

- No Crepitus
  - Refer Physiotherapy
  - McConnell taping
  - Identify LLD, CORE Stab, MUSCLE AND LIG
  - P-F Braces
  - Review 6/52

# Thank You



www.JohnHardy.co.uk